

REVIEW ARTICLE



Unveiling key adaptation strategies: A systematic review of climate variability's impact on agriculture

S Rithika¹, A Malaisamy^{2*}& M Raswanthkrishna³

¹Department of Agricultural Economics, Tamil Nadu Agricultural University, Coimbatore 641 003, Tamil Nadu, India ² Department of Agricultural Economics, Agricultural College and Research Institute, Madurai 625 104, Tamil Nadu, India ³ Department of Computer Science and Engineering (AI), Amrita University, Coimbatore 641 112, Tamil Nadu, India

*Email: malaisamy@tnau.ac.in

ARTICLE HISTORY

Received: 24 October 2024 Accepted: 27 December 2024 Available online Version 1.0 : 25 January 2025

(Check for updates

Additional information

Peer review: Publisher thanks Sectional Editor and the other anonymous reviewers for their contribution to the peer review of this work.

Reprints & permissions information is

available at https://horizonepublishing.com/ journals/index.php/PST/open_access_policy

Publisher's Note: Horizon e-Publishing Group remains neutral with regard to jurisdictional claims in published maps and institutional affiliations.

Indexing: Plant Science Today, published by Horizon e-Publishing Group, is covered by Scopus, Web of Science, BIOSIS Previews, Clarivate Analytics, NAAS, UGC Care, etc See https://horizonepublishing.com/journals/ index.php/PST/indexing_abstracting

Copyright: © The Author(s). This is an openaccess article distributed under the terms of the Creative Commons Attribution License, which permits unrestricted use, distribution and reproduction in any medium, provided the original author and source are credited (https://creativecommons.org/licenses/ by/4.0/)

CITE THIS ARTICLE

Rithika S, Malaisamy A, Raswanthkrishna M. Unveiling key adaptation strategies: A systematic review of climate variability's impact on agriculture. Plant Science Today (Early Access). https:/doi.org/10.14719/pst.6107

Abstract

This review aims to comprehensively analyze the variability of climate in agriculture and the adaptive behaviour of farmers in response to climate change, synthesizing existing knowledge and examining measures for mitigate climate fluctuations. To achieve this, a systematic literature review (SLR) was conducted using the Scopus database, covering the past eleven years. A total of 177 articles were identified through a methodological application of the Preferred Reporting Items for Systematic Reviews and Meta-analyses (PRISMA) framework. While these studies encompass a broad geographical scope, the selection was deliberately constrained by a small sample size to exclude regions lacking conflicting evidence, ensuring relevance and high-quality information, a standard practice in systematic reviews within this field. This study hypothesizes that adaptive strategies, such as climatesmart agriculture and early warning systems, significantly reduce farmers' vulnerability under climate change. Key findings indicates that practices like conservation tillage, agroforestry and other climate-resilient approaches enhances agricultural sustainability and resilience. The results highlight the urgent need for further investigation and policy incentives to encourage adaptive behaviour and provide food security in the presence of climatic variability. Thus, the conclusion of these findings encourages the widespread uptake of climate-smart practices coupled with early warning mechanisms to reduce climatic risks effectively.

Keywords

agricultural adaptation; agriculture resilience; climate change; climate variability; mitigation

Introduction

Climate variability significantly impacts agriculture by disrupting traditional practices such as cropping, livestock rearing and fish farming. In addition to these documented effects, this study seeks to understand farmer's underlying adaptive behaviours and synthesise this understanding to help reduce climate-induced vulnerabilities (1). Subsistence farmers in impoverished regions, who heavily rely on natural resources, are of particular concern as they are especially vulnerable to intensified climate extremes, including droughts, floods and heatwaves (2, 3). These challenges are exacerbated by the fact that farmers in arid climates experience up to a 30% reduction in revenue, while those in wetter conditions see a 20% decline (4). Furthermore, the unpredictability of future climate patterns, marked by significant uncertainties in climatological projections, makes planning for climate extremes exceedingly difficult (5).

Technological advancement offer promising solutions to enhance resilience, such as sustainable protein production through insect rearing on bio-waste and the techno-economic assessment of processing cellulose casings waste. These strategies demonstrate how environmental sustainability can be integrated with economic feasibility (6, 7).

This research employs a mixed-method approach, combining SLR and PRISMA framework to synthesize knowledge. The study integrates climate modelling, remote sensing technologies and economic analyses, highlighting the need importance of collaborative efforts spanning technical, ecological and socio-economic domains.

Balancing profitability with urgency is crucial to ensure longer-term sustainability in adaptation strategies. For instance, increasing methane yield from rye straw offers an economically viable method to mitigate environmental impacts while addressing immediate climatic threats (8, 9). However, economic realities, such as the prohibitively high production cost of biochar, underscore the necessity of innovative financing and resource optimization to enable large-scale adoption (10, 11).

In regions such as hilly terrains and alluvial plains, farmers generally show greater adaptability by adopting practices like cultivating short-gestating crops, using droughtresistant varieties and planting trees. Nevertheless, most smallholder farmers remain reactive, responding only to evident changes in rainfall and temperature patterns, rather than proactively developing adaptive measures to cope with the gradual shifts brought about by climate change (12).

This study aims to contribute to the field by addressing three key objectives: first, evaluating thematic research maps; second, analysing country–author collaboration networks; and finally, identifying the most influential and productive contributors in the domain of climate variability and adaptive behaviour.

Methodology

To analyse the impact of climate variability and change, the SLR method, which is a structured approach to reviewing and synthesising existing literature was used (13). This systematic review specially examined the climate change adaption strategies of Asian farmers to identify research trends and gaps in this area (14). Additionally, bibliometric analysis was conducted to provide quantitative insights into the effects of climate variability on agriculture (15).

The SLR technique facilitated the creation of detailed and comprehensive literature summaries by systematically organizing descriptions and bibliographies. The review process adhered to the PRISMA methodology, ensuring transparency and reproducibility. The literature search, conducted using the Scopus database and other sources, utilizing keyword combinations such as "climate variability," "agriculture," and "adaptation behaviour." (Table 1), which enabled a focused and targeted search strategy.

Vosviewer software was used to visualise and analyse the bibliometric data. The software allowed for the development of bibliographic connexions, thematic maps, cross-references and cooccurrence analyses, which were instrumental in identifying key

 $\label{eq:table_to_table_to_table_to_table_to_table_to_table_to_table_to_table_to_table_to_table_tab$

Databases	Search terms	Numbers of articles
scopes	"Climate variability" AND "adaptation behaviour"	520
	"Climate variability" AND "agriculture" AND "adaptation behaviour"	411

trends and relationships within the literature (16). The search process, illustrated in (Fig. 1), initially identified a pool of 931 articles. As summarized in (Table 2), a 30% exclusion rate was applied based on initial relevance, narrowing the selection to 40 articles for detailed review. Using predefined inclusion and exclusion criteria, such as language restrictions, accessibility limitations and review-only articles, 545 articles were automatically filtered out. Of the remaining 386 articles, 199 were excluded, resulting in a final selection of 177 articles for quantitative analysis. These articles were chosen for their relevance, clarity and focus on stress and coping variables.

This study strengthens the evaluation of climate variability and adaptation strategies in agriculture by combining bibliometric analysis with systematic literature review methods, offering valuable insights for researchers and policymakers.

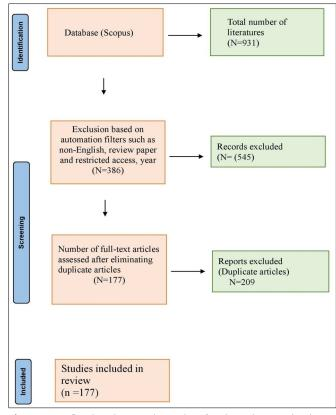


Fig. 1. PRISMA flowchart depicting the number of studies inclusion and exclusion for identifying the determinants.

Result and Discussion

Main information about the data (Table 3).

3.1. Data extraction

Data extraction (Table 4).

3.2. Thematic map

Thematic maps of climate variability and adaptation behavior (Fig. 2).

3		

Crite			lusion	Exclusion		Description	Describe	
Peric	bd	2014-2024		<2014 Earth and planetary		Description	Results	
				science, Engineering, Economics,	MAIN INFO	RMATION ABOUT DATA		
				Econometrics and Finance		Timespan	2014:2024	
				Biochemistry, Genetics and Molecular Biology,	Sources	(Journals, Books, etc)	103	
				Energy, Medicine, Arts and Humanities,		Documents	177	
		Social science,		Computer Science, Business, Management	Annı	ual Growth Rate %	15.82	
Subject area		Agricultural & Biological Science, Multidisciplinary, Environmental science		and Accounting, Decision Sciences, Immunology and Microbiology, Chemical Engineering,	Docu	ment Average Age	2.87	
					Avera	ge citations per doc	15.98	
				Veterinary, Mathematics, Chemistry, Psychology,		References	13307	
				Physics and Astronomy, Materials Science, Neuroscience, Pharmacology,	DOCL	JMENT CONTENTS		
					Ke	ywords Plus (ID)	844	
				Toxicology and Pharmaceutics, Health	Auth	or's Keywords (DE)	600	
Docum	nent			Professions, Nursing Conference papers, Book		AUTHORS		
Typ Langua	e		rticle nglish	chapters Non-English		Authors	842	
Source	type		ournal	Trade journal	Authors	f single-authored docs	14	
stag Open ad	je		Final	Press Restricted access		RS COLLABORATION	17	
Screen		Oper	n access	Restricted access			14	
			of predefined he title, abstrac	+	-	le-authored docs	14	
Title a abstra	iliu 🧹	r keywords j	part of the pape		Co	Authors per Doc	5.27	
Considered the climate variability and adaptation			International co-authorships %		41.81			
Full te		determinan	at least two ts from climate		DC	CUMENT TYPES		
i uli te		variability, a adaptatio	ngriculture, and In behaviour.			article	177	
Table 4.	Data ext							
S.no. 1.	Autho (18)	or Year 2014	variability	, especially irrigation was co essential strategy.	es to mitigate climate onsidered the most	Research a Understanding how cultural knowledge influence farmers adaptation beh It is important to asses h	norms and tradition s' decision-making o naviour.	
2.	(19)	2015	-	raditional farming practices change and variabilit	у.	practices.		
3.	(20)	2016	Based on the make inve	eir perceptions of climate va stment decisions according indigenous knowledg	to the assistance of	s can Climato resilion co would cause a reduction in		
4.	(21)	2017	-	on of sustainable agricultura reduce climate variability	issues.	The socio-economic condition vital role in their adapt		
5.	(22)	2018	education	The adaption behavior was significantly influenced by education and innovativeness; therefore, it is necessary to educate farmers on the significance of climate change adaptation.				
6.	(23)	2019		riability leads to a decrease i season and chemical fertiliz overcome this barrie	ers were used to			
7.	(24)	2020		option of climatic variability influenced by age, gender, e agricultural experienc	education level, and	Adaption funds have the po the execution of adaption marginalized populations ability to withstand the fluc	strategies and aid in enhancing their	
8.	(25)	2021	climate varia	evalent ways to mitigate the ability were to alter growing g), as well as to apply fertilize	seasons (sowing and	To improve adaptive cap vulnerability to climate varia community-based adapta climate-resilient infrastruc	pacity and lessen ability and extremes tion programs and	
9.	(26)	2022	preparations enhance fa	rmer perceptions and histori for climate change adaptati rming methods, skills trainin ition and mitigation could be	ion must be made. To ig in climate change	Access to the infrastructur	e, information, and th climatic variabili	
10.	(27)	2023	Farmers' p positively cor	perceptions of climate chang related with their awareness ence of accurate data may ca become distorted.	e were found to be s of it, misinformatior	Innovation and technologica as climate modelling, rer renewable energy technol the understanding of clim facilitate adaptation initia agriculture, early warning sy resilient infrast	note sensing, and ogies, can improve ate variability and tives like precision ystems, and climate	

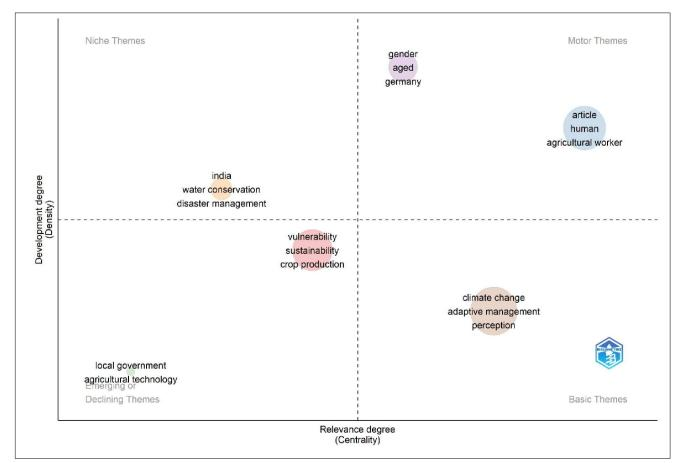


Fig. 2. Thematic maps of climate variability and adaptation behavior (Source: R studio).

This thematic map displays information on a range of vulnerability-related factors, including concepts such as "sustainability," "crop production," and "food security." These factors are grouped under the overarching theme of "vulnerability," reflecting their thematic cohesion. Betweenness centrality scores highlight the importance of specific terms in connecting various components within the cluster, with "vulnerability" emerging as a highly central term. PageRank centrality measures the overall influence of terms, while closeness centrality values indicate the proximity of each term to others within the cluster.

In terms of centrality metrics, terms such as "developing world" and "environmental policy" play a pivotal role in discussions surrounding vulnerability. The findings emphasize the interconnection of numerous factors contributing to susceptibility, underscoring the need for comprehensive and integrated strategies to address complex socio-environmental challenges.

3.3. Co-authorship author network

The minimum threshold for publications and citations were set as 1 and 60, respectively. As a result, 52 authors contributing to publications in the journal were identified. (Fig. 3) illustrates the co-authorship network of these authors, revealing the presence of 13 distinct clusters.

3.4. Most frequent or relevant words

This graph illustrates the frequency of specific phrases within a given context. The term "climate change" appears most frequently, highlighting its central importance to the discourse. Following this, "adaptive management" occurs significantly less often, indicating a notable but secondary emphasis. Terms such as "agriculture," "perception," and "risk perception" gradually

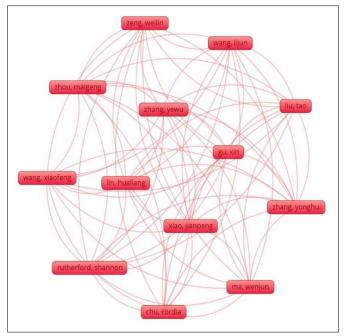


Fig. 3. Shows the article and collaboration network (Source: Vos viewer).

bring attention to various aspects of environmental and cultural dynamics. Interestingly, the term "China" appears in conjunction with words like "agriculture" and "adaptation," suggesting the relevance of these topics in a specific geographical context. The relatively infrequent occurrence of terms like "human" and "article" may reflect their broader, less specialized usage. Overall, the table provides valuable insights into the key concepts and themes within the field under review, highlighting recurring topics and focal points in the discussion.

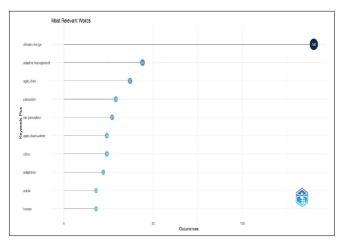


Fig. 4. Most frequent or relevant words used (Source: R studio).

3.5. Most globally cited article

The graph presents a list of several papers along with their corresponding DOIs, Total Citations, annual Total Citations (TC annually) and Normalized TC values. The paper "BERRANG-FORD L, 2021, NAT CLIM CHANGE" demonstrates significant scholarly impact, with the highest Total Citations of 212. Additionally, its impressive TC per Years significance is indicated by the fact that has the greatest Total Citations of 212. Additionally, it's impressive TC per Year of 53.00 underscores its continued relevance and influence within the field. In contrast, the work "COMOŽ H, 2015, MITIGATION ADAPT STRATEG GLOBAL CHANGE" has the lowest Total Citations and TC per Year, indicating a comparatively lower level of impact and recognition.

The Normalized TC values further enhance the analysis by illustrating the relative influence of each work for every year since its publication. Overall, the graph offers insightful data regarding these works' citation metrics and influence, assisting in the evaluation of their academic significance within the scholarly community.

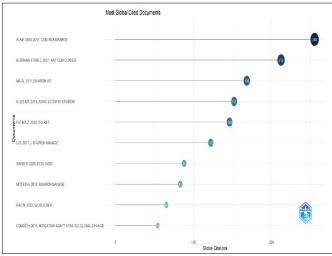


Fig. 5. Most globally cited articles (Source: R studio).

3.6. Most relevant authors

The graph presents the authors' varying article counts alongside the fractionalized representation of their contributions. Authors with higher fractionalized counts-such as Fischer AP and Wang J-have authored fewer articles overall but have made substantial contributions to each publication-possibly as main authors or through significant involvement in collaborative works. In contrast, authors such as Zhang Y exhibit lower fractionalized counts despite

having authored three papers, suggesting shared authorship or a comparatively smaller contribution per publication.

This data underscores the diverse roles that authors play in academic publishing, ranging from individual contributions to collaborative efforts. Understanding these dynamics is essential for evaluating research impact, authorship credit and the nature of intellectual collaboration within academic communities.

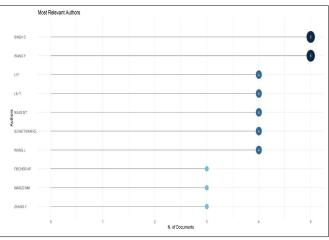


Fig. 6. Most relevant authors (Source: R studio).

3.7. Factorial analysis

The graph displays words along with their assigned clusters and corresponding dimensional values. These dimensions likely represent abstract features derived through dimensionality reduction techniques such as t-SNE or PCA. Words within the same cluster are presumed to share similarities in meaning or context. For instance, terms like "agriculture," "climate change," and "adaptive management" are grouped in Cluster 1, indicating thematic coherence related to environmental or agricultural topics. Similarly, terms such as "perception" and "risk perception" are grouped together, reflecting their conceptual alignment within the same domain.

This clustering reveals potential patterns or relationships among the terms, providing valuable insights into the dataset's underlying structure. By highlighting semantic relationships and thematic patterns, these analyses enhance the understanding and interpretation of the content.

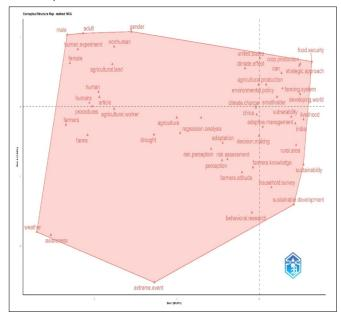


Fig. 7. Factorial analysis (Source: R studio).

RITHIKA ET AL

3.8. Technological advancements

The use of technology and resource optimization in recent agricultural adaptation strategies in developed countries is highlighted. One notable trend is the enhancement of biodiesel production efficacy from *Jatropha curcas* L through the use of underwater high-voltage discharges. This technique, which involves the disruption of cell walls using pressure shockwaves, significantly improves oil extraction, achieving yields of up to 94%. Additionally, it enhances the usability of the residual materials for biogas production. This approach represents a sustainable model that combines energy efficiency with effective agricultural waste management (17).

3.9. Limitations

The findings from this study are subject to several limitations, which may affect the generalizability of the results. First, the reliance on a single research database (Scopus) may have excluded relevant studies from other databases, potentially reducing the comprehensiveness of the review. Second, the exclusion of patent databases overlooks insights from innovator related to adaptation technologies in agriculture. Third, the emphasis on English-language studies may have introduced linguistic bias, potentially excluding important research from non-English-speaking regions. Furthermore, the stringent inclusion criteria, while ensuring relevance and quality, may have resulted in the omission of valuable perspectives. Addressing these limitations in future studies would enhance the robustness of the findings.

Conclusion

This study concludes that traditional knowledge and social networks significantly influence farmers' decisions regarding the adoption or rejection of specific adaptation strategies. Climatesmart agriculture and early warning systems are employed to mitigate the challenges associated with climate variability, while access to extension services on climate-smart practices enhances farmers' adaptive capacity. Conservation tillage, agroforestry and improved livestock management help reduce greenhouse gas emissions from farming practices. Crop insurance schemes play a crucial role in assisting farmers to overcome financial crises resulting from climate-related vulnerabilities. Additionally, crop rotation enhances resilience to climate variability. Further investigation into the extension services related to early warning systems, climate modelling and remote sensing is needed to improve awareness of climatic variability.

Acknowledgements

The authors acknowledge and are grateful to the Indian Council of Social Science Research (ICSSR), Government of India, New Delhi for funding this research study.

Authors' contributions

SR participated in designing the study framework and drafted the manuscript. AM conceived the overall research idea and provided guidance. MR supervised the study and coordinated the manuscript preparation. All authors read and approved the final manuscript.

Compliance with ethical standards

Conflict of interest: Authors do not have any conflict of interest to declare.

Ethical issues: None

References

- 1. Patel RS, Zala PH, Patel AA. Weather forecasting, climate variability and change. Agronomy. 2023:69.
- Usmail AJ, Maja MM, Lakew AA. Farmers' perceptions of climate variability and adaptation strategies in the rural areas of Dire Dawa administration, eastern Ethiopia. Heliyon. 2023;9(5). https:// doi.org/10.1016/j.heliyon.2023.e15868
- Kumar S, Lim WM, Sivarajah U, Kaur J. Artificial intelligence and blockchain integration in business: trends from a bibliometriccontent analysis. Information Systems Frontiers. 2023;25(2):871-96. https://doi.org/10.1007/s10796-022-10279-0
- Gerling C, Drechsler M, Keuler K, Leins JA, Radtke K, Schulz B, et al. Climate–ecological-economic modelling for the cost-effective spatiotemporal allocation of conservation measures in cultural landscapes facing climate change. Q Open. 2022;2(1):qoac004.
- Habib-ur-Rahman M, Ahmad A, Raza A, Hasnain MU, Alharby HF, Alzahrani YM, et al. Impact of climate change on agricultural production; Issues, challenges and opportunities in Asia. Frontiers in Plant Science. 2022;13:925548. https://doi.org/10.3389/fpls.2022.925548
- Lai CH, Liao PC, Chen SH, Wang YC, Cheng C, Wu CF. Risk perception and adaptation of climate change: An assessment of community resilience in rural Taiwan. Sustainability. 2021;13(7):3651. https:// doi.org/10.3390/su13073651
- Mobeen M, Kabir KH, Schneider UA, Ahmed T, Scheffran J. Sustainable livelihood capital and climate change adaptation in Pakistan's agriculture: Structural equation modeling analysis in the VIABLE framework. Heliyon. 2023;9. https://doi.org/10.1016/ j.heliyon.2023.e20818
- Mustafa G, Alotaibi BA, Nayak RK. Linking climate change awareness, climate change perceptions and subsequent adaptation options among farmers. Agronomy. 2023;13(3):758. http:// dx.doi.org/10.3390/agronomy13030758
- Feng Q, Zhao W, Fu B, Ding J, Wang S. Ecosystem service trade-offs and their influencing factors: A case study in the Loess Plateau of China. Science of the Total Environment. 2017;607:1250-63. https:// doi.org/10.1016/j.scitotenv.2017.07.079
- Lane D, Murdock E, Genskow K, Rumery Betz C, Chatrchyan A. Climate change and dairy in New York and Wisconsin: Risk perceptions, vulnerability and adaptation among farmers and advisors. Sustainability. 2019;11(13):3599. https://doi.org/10.3390/ su11133599
- Alvi S, Khayyam U. Mitigating and adapting to climate change: attitudinal and behavioral challenges in South Asia. Int J Climate Change Strat Manage. 2020;12(4):477-93. https://doi.org/10.1108/ IJCCSM-08-2019-0054
- Menike L, Arachchi KK. Adaptation to climate change by smallholder farmers in rural communities: Evidence from Sri Lanka. Procedia Food Science. 2016;6:288-92. https://doi.org/10.1016/ j.profoo.2016.02.057
- Pham Y, Reardon-Smith K, Mushtaq S, Cockfield G. The impact of climate change and variability on coffee production: a systematic review. Climatic Change. 2019;156:609-30. https:// link.springer.com/article/10.1007/s10584-019-02538-y
- Shaffril HAM, Krauss SE, Samsuddin SF. A systematic review on Asian farmers' adaptation practices towards climate change. Science of the Total Environment. 2018;644:683-95. https:// doi.org/10.1016/j.scitotenv.2018.06.349

- Wu Y, Meng S, Liu C, Gao W, Liang XZ. A bibliometric analysis of research for climate impact on agriculture. Frontiers in Sustainable Food Systems. 2023;7:1191305. https://doi.org/10.3389/fsufs.2023.1191305
- Van Eck N, Waltman L. Software survey: VOSviewer, a computer program for bibliometric mapping. Scientometrics. 2010;84(2):523-38. https://doi.org/10.1007/s11192-009-0146-3
- Maroušek J, Itoh S, Higa O, Kondo Y, Ueno M, Suwa R, et al. The use of underwater high-voltage discharges to improve the efficiency of *Jatropha curcas* L. biodiesel production. Biotechnol Appli Biochem. 2012 Nov;59(6):451-56. 10.1002/bab.1045
- Kuehne G. How do farmers' climate change beliefs affect adaptation to climate change?. Society and Natural Resources. 2014;27(5):492-506. https://doi.org/10.1080/08941920.2013.861565
- Rautela P, Karki B. Impact of climate change on life and livelihood of indigenous people of higher Himalaya in Uttarakhand, India. Amer J Environ Protect. 2015;3(4):112-24. https://doi.org/10.12691/ENV-3-4-2
- Mamba SF. Factors influencing the perception of climate variability and change among smallholder farmers in Swaziland. Indian Journal of Nutrition. 2016;3(2):138-42.
- Makate C, Makate M, Mango N. Smallholder farmers' perceptions on climate change and the use of sustainable agricultural practices in the Chinyanja Triangle, Southern Africa. Social Sciences. 2017;6 (1):30. https://doi.org/10.3390/socsci6010030

- 22. Vasanthi C, Sahana S, Sudheendra M. Socio-economic factors influencing the adoption of coping mechanism to climate change by the farmers. Asian J Agri Ext Eco Soc. 2018;27(1):1-11.
- Bagagnan AR, Ouedraogo I, Fonta WM. Perceived climate variability and farm level adaptation in the central river region of the Gambia. Atmosphere. 2019;10(7):423. https://doi.org/10.3390/atmos10070423
- Kamau MW, Ndung'u CK, Felista WN. Factors influencing farmers' adaptations to climate variability and extreme events in dry Kitui, Kenya. Int J Environ Sci Nat Res. 2020;24(1):1-10. http:// dx.doi.org/10.19080/IJESNR.2020.23.556126
- Engler A, Rotman ML, Poortvliet PM. Farmers' perceived vulnerability and proactive versus reactive climate change adaptation in Chile's Maule region. Sustainability. 2021;13(17):9907. https://doi.org/10.3390/su13179907
- Paramesh V, Kumar P, Shamim M, Ravisankar N, Arunachalam V, Nath AJ, et al. Integrated farming systems as an adaptation strategy to climate change: Case studies from diverse agro-climatic zones of India. Sustainability. 2022;14(18):11629. https://doi.org/10.3390/ su141811629
- Madaki MY, Muench S, Kaechele H, Bavorova M. Climate change knowledge and perception among farming households in Nigeria. Climate. 2023;11(6):115. https://doi.org/10.3390/cli11060115